

Modular Cooking Range Line 900XP 6-Burner Gas Boiling Top with 3mm worktop and electric ignition, 10

ITEM #
MODEL #
NAME #
SIS #
AIA #



391252 (E9GCGLTC0M)

6-Burner (10 kW each) gas Boiling Top with 3mm WorkTop and electronic ignition

Short Form Specification

Item No.

To be installed on open base installations, bridging supports or cantilever systems. High efficiency flower flame burners with continuous power regulation and optimized combustion. Flame failure device as standard on burners to protect against accidental extinguishing. Electronic ignition for burners. Exterior panels of unit in stainless steel with Scotch Brite finish. Pan supports in heavy duty cast iron. Extra strength work top in heavy duty 3 mm stainless steel. Right-angled side edges to allow flush-fitting junction between units.

Main Features

- Unit to be mounted on open base cupboards, bridging supports or cantilever systems.
- The six 10 kW high efficiency burners are available in 100 mm diameter with continuous power regulation from 2.2 kW to 10 kW.
- Gas appliance supplied for use with natural or LPG gas, conversion jets supplied as standard.
- Large sized pan support in cast iron (stainless steel as option) with long center fins to allow the use of the largest down to the smallest pans.
- Burners with optimized combustion.
- Flame failure device on each burner protects against gas leakage when accidental extinguishing of the flame occurs.
- The special design of the control knob system guarantees against water infiltration.
- IPX5 water protection.
- Suitable for countertop installation.

Construction

- Unit is 930 mm deep to give a larger working surface area.
- All exterior panels in Stainless Steel with Scotch Brite finishing.
- Model has right-angled side edges to allow flush fitting joints between units, eliminating gaps and possible dirt traps.
- Electric ignition.

line

AISI 304 stainless steel worktop, 3mm thick.

Optional Accessories

 Junction sealing kit 	PNC 206086 🗖	
 Draught diverter, 150 mm diameter 	PNC 206132 🚨	
• Matching ring for flue condenser, 150 mm diameter	PNC 206133 🚨	
 Support for bridge type installation, 1200mm 	PNC 206139 🚨	
 Support for bridge type installation, 1400mm 	PNC 206140 🚨	
 Support for bridge type installation, 1600mm 	PNC 206141 🚨	
 Single burner smooth plate for direct cooking - fits frontal burners only 	PNC 206171 📮	
 Single burner ribbed plate for direct cooking - fits frontal burners only 	PNC 206172 📮	
• Flue condenser for 1 module, 150 mm diameter	PNC 206246 🗅	
 Water column with swivel arm (water column extension not included) 	PNC 206289 🗖	
• Water column extension for 900	PNC 206290 🗆	

APPROVAL:





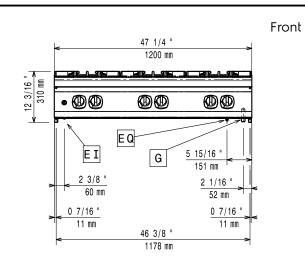
Modular Cooking Range Line 900XP 6-Burner Gas Boiling Top with 3mm worktop and electric ignition, 10 kW

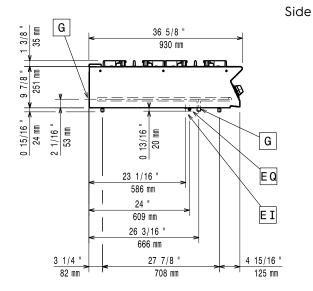
 Stainless steel double grid for 2 burners Chimney upstand, 1200mm Back handrail 1200 mm Wok pan support for open burners (700/900) 	PNC 206298 PNC 206306 PNC 206309 PNC 206363	
 Kit town gas nozzles (G150) for 900 gas boiling top 	PNC 206384	
• Chimney grid net, 400mm (700XP/900)	PNC 206400	
• Side handrail-right/left hand (900XP)	PNC 216044	
Frontal handrail, 1200mm	PNC 216049	
• Frontal handrail, 1600mm	PNC 216050	
 Large handrail - portioning shelf, 800mm 	PNC 216186	
 2 side covering panels for top appliances 	PNC 216278	
• 2 half size baskets for 12, 14 and 15lt fryers	PNC 921692	
 Pressure regulator for gas units 	PNC 927225	



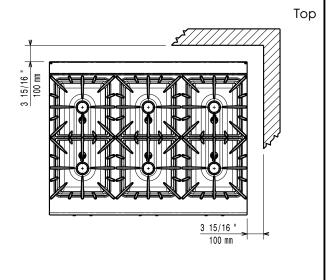


Modular Cooking Range Line 900XP 6-Burner Gas Boiling Top with 3mm worktop and electric ignition, 10 kW





EI = Electrical inlet (power)
G = Gas connection



Gas

mm

Gas Power:

391252 (E9GCGLTC0M) 60 kW

Standard gas delivery: Natural Gas G20 (20mbar)

Gas Type Option: LPG; Natural Gas

Gas Inlet: 1/2"

Key Information:

| ISO 9001; ISO 14001 - ISO | Front Burners Power: | 9001; ISO 14001 kW

Back Burners Power: 10 - 10 kW **Middle Burners Power:** 10 - 0/10 - 0 kW

Back Burners Dimension -

Ø 100 Ø 100

Front Burners Dimension -

Ø 100 Ø 100

Middle Burners Dimension -

Ø 100 Ø 100

External dimensions, Width: External dimensions, Depth: External dimensions, Height:

1200 mm 930 mm 250 mm

Net weight:
Shipping weight:
Shipping height:
Shipping width:
Shipping depth:

110 kg 135 kg 540 mm 1300 mm 1020 mm

Shipping volume: 0.72 m³

If appliance is set up or pext to or gaging

If appliance is set up or next to or against temperature sensitive furniture or similar, a safety gap of approximately 150 mm should be maintained or some form of heat

insulation fitted.

Certification group: N9CG

